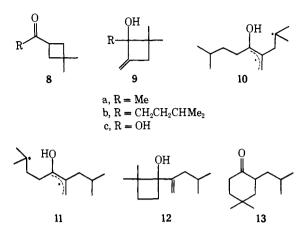
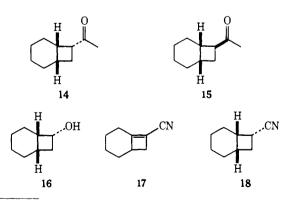
standable in terms of biradical 10 and eq 1. Formation of an alternative biradical 11 from 2 is also conceivable, and collapse of this species could lead to cyclobutanol 12 and possibly to 4,4-dimethyl-2-isobutylcyclohexanone (13). It is noteworthy that we found neither of these possible products (< 1%).

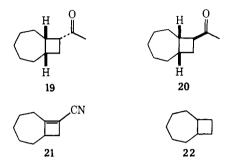


Turning to synthetically more interesting examples, we found that photochemical isomerization of 3(40 hr,68% conversion) gave a 9:1 mixture of bicyclic products 14<sup>3</sup> and 15<sup>3</sup> in 64% yield. The structures of these methyl ketones were firmly established by the following three sets of experiments. First, Baeyer-Villiger oxidation<sup>14</sup> of **14** with trifluoroperacetic acid and subsequent saponification gave endo-cis-bicyclo[4.2.0]octan-7-ol (16). The ir spectra of this alcohol from 14 and of its derived phenylurethane (mp 119-120.5°) were identical with those of authentic<sup>15</sup> **16** and its derivative (mp 119.5-120°). Second, 14 was independently prepared from the known<sup>16</sup> unsaturated nitrile 17. Hydrogenation of 17 over palladium on carbon gave 18,3 which on reaction with methylmagnesium bromide followed by hydrolysis yielded 14. Third, base-catalyzed equilibration of 14 and 15 gave identical mixtures of the two ketones, with the exo isomer 15 predominating (5:1). Preferential formation of the less stable endo isomer 14 in the photochemical reaction is consistent with kinetically controlled protonation<sup>17</sup> of an initially formed enol (see eq 1) from the less hindered exo side.



(14) W. D. Emmons and G. B. Lucas, J. Amer. Chem. Soc., 77, 2287 (1955).

Irradiation of the cycloheptyl-substituted ketone 4 (72 hr, 90% conversion) gave similar results. In this case, however, the yield of ketones 19 and 20 (10:1) was diminished to 31 %,9 and we observed concomitant formation of at least two cyclobutanols (10%).<sup>18</sup> Independent synthesis of 19 and 20 from the previously described<sup>16</sup> nitrile **21** followed the path described above from 17. This, together with base-catalyzed equilibration favoring exo isomer 20 (7:1), fully confirmed the structures assigned. We found no evidence for photochemical formation of trans fused isomers of 19 and 20, although cis- and trans-bicyclo[5.2.0]nonane (22) are thought to differ little in stability.<sup>19</sup>



In the cases described this reaction provides cyclobutyl ketones conveniently and easily. Its generality and applicability to construction of more complex systems are presently under investigation.

(18) We will give details of these alcohols in our full paper.

(19) N. L. Allinger, M. Nakazaki, and V. Zalkow, J. Amer. Chem. Soc., 81, 4074 (1959).

(20) Fellow of the Alfred P. Sloan Foundation and author to whom inquiries should be directed.

> William L. Schreiber, William C. Agosta\*20 Laboratories of The Rockefeller University New York, New York 10021 Received August 16, 1971

## Partial Photoresolution of Tris(1.10-phenanthroline)chromium(III) Using an Analog of the Pfeiffer Effect<sup>1</sup>

Sir:

Rates of thermal isomerization of enantiomeric complexes may differ in the presence of optically active counterions<sup>2</sup> such that the equilibrium position does not correspond to a fully racemic mixture. This is the Pfeiffer effect.<sup>3</sup> A recent observation that the photoracemization of  $Cr(phen)_{3^{3+}}$  (phen = 1,10-phenanthroline) is sensitive to counterions<sup>4</sup> suggests the possibility of what we believe to be a new method of photochemical resolution. Selective intervention of an optically active counterion in the relaxation processes of excited enantiomeric complexes can lead to a photostationary state corresponding to partial resolution.

The photoracemization of resolved<sup>5</sup>  $(+)_{589}$ -Cr(phen)<sub>3</sub>- $Cl_3$  at a concentration of 0.00073 M in a medium of 3.00% potassium antimony D-tartrate proceeds with a

<sup>(15)</sup> A. C Cope and R. W. Gleason, ibid., 84, 1928 (1962). We are grateful to Professor Gleason, who generously provided the ir spectra of authentic 16 and its exo epimer, and of the derived phenylurethanes.

<sup>(16)</sup> I. Fleming and J. Harley-Mason, J. Chem. Soc., 2165 (1964) (17) H. E. Zimmerman, J. Amer, Chem. Soc., 79, 6554 (1957), and references cited therein.

<sup>(1)</sup> We thank the National Research Council of Canada for financial support.

<sup>(2)</sup> N. R. Davies and F. P. Dwyer, Trans. Faraday Soc., 50, 24 (1954). (3) P. Pfeiffer and K. Quehl, *Chem. Ber.*, 64, 2667 (1931).
(4) N. A. P. Kane-Maguire and C. H. Langford, manuscript in

preparation.

<sup>(5)</sup> C. S. Lee, E. M. Gorton, H. M. Neumann, and H. R. Hunt, Inorg. Chem., 5, 1397 (1966).

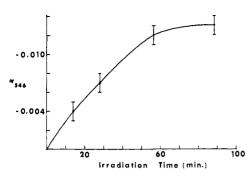


Figure 1. Observed rotation as a function of irradiation time at  $25^{\circ}$  for a solution of 0.00050 *M* Cr(phen)<sub>3</sub>Cl<sub>3</sub> obtained by ion exchange separation from a solution 0.00073 *M* in complex containing 3% potassium antimony D-tartrate. The latter solution was the one irradiated. (The dilution was necessary to achieve complete recovery of the complex from the resin.) Note that the half-time for photoracemization of a comparable resolved sample was 27 min.

half-time of 27 min at 25° under unpolarized illumination with the 350-nm lamps of a Rayonnet photoreactor. Light intensity in the reactor was gauged by ferrioxalate actinometry.<sup>6</sup> The quantum yield for isomerization is approximately 0.016. Thermal racemization is entirely negligible  $(t^{1}/_{2} \simeq 17 \text{ days at } 25^{\circ})$ .

Figure 1 shows rotations at 546 nm achieved by irradiating comparable solutions of *racemic*  $Cr(phen)_{3^{3+}}$ in the presence of antimony D-tartrate. These are reported as rotations of the metal complex after separation of the total sample from the dextrorotatory anion on a Dowex 1-X4 anion-exchange column (chloride form). The levorotatory isomer predominates. (In the absence of irradiation, the work-up yields inactive solutions.) Figure 1 indicates that the system approaches a steady-state rotation after 88 min of irradiation, which corresponds to three racemization half-lives for resolved Cr(phen)<sub>3</sub>Cl<sub>3</sub>. The steady-state rotation corresponds to a 1.7% resolution. An essentially identical degree of photoresolution was achieved using an initial complex concentration of 0.0004 M. This is consistent with the absence of a specific chloride counterion effect on photoisomerization.<sup>4</sup> A slightly higher percentage resolution was obtained in 6% antimony D-tartrate (2.4%).

Table I shows the steady-state specific rotations compared to a resolved sample at the several wavelengths available on the Perkin-Elmer 141 polarimeter used in this study. They are consistent with the attribution of

Table I. Comparison of Steady-State Specific Rotation with  $(+)_{ssg}$ -Cr(phen)<sub>3</sub>Cl<sub>3</sub>

λ, nm	436	546	578	589
$[\alpha]$ (steady state)	- 53.1	- 28.4	- 24.0	- 21.9
$[\alpha]((+)-Cr(phen)_3Cl_3)$	+3460	+1716	+1402	+1320

steady-state rotation to Cr  $(phen)_3^{3+}$ . Further, the partially photoresolved samples undergo photoracemization in times similar to photoracemization of the conventionally resolved complex.

Irradiation of solutions for periods considerably longer than those shown in Figure 1 results in photosubstitution of resolving agent for a coordinated phenan-

(6) C. G. Hatchard and C. S. Parker, Proc. Roy. Soc., Ser. A, 235, 518 (1956).

throline. Under these conditions, a highly levorotatory orange solution is obtained after separation on the anion resin. The relative rotations at the Perkin-Elmer wavelengths available are markedly different from those shown in Table I. In addition, this species was not observed to photoracemize.

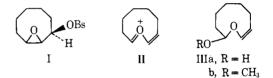
> Noel A. P. Kane-Maguire, Barbara Dunlop, Cooper H. Langford\* Department of Chemistry, Carleton University Ottawa, Canada K1S 5B6 Received July 19, 1971

## Evidence for a Change in Rate-Determining Step in the Acid-Catalyzed Hydrolysis of a Vinyl Ether

## Sir:

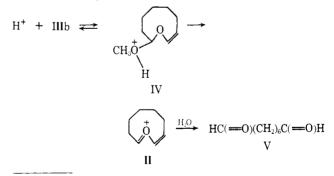
During the past few years there has been intense interest in the detailed mechanisms of the acid-catalyzed hydrolyses of acetals<sup>1</sup> and vinyl ethers.<sup>2</sup> Part of this interest stemmed from a desire to understand catalytic processes in detail,<sup>1a,2a-g</sup> while renewed interest in the mechanism of acetal hydrolysis has been stimulated by the resemblance of their hydrolytic processes to the action of certain glycosidic enzymes.<sup>1a,b</sup>

In this communication we wish to report the synthesis of 9-methoxyoxacyclonon-2-ene<sup>3</sup> (IIIb), and the kinetic investigation<sup>4</sup> of its hydrolysis in wholly aqueous



buffered solutions. In acid solutions, this material can potentially hydrolyze by two main mechanisms, *i.e.*, initial protonation on endocyclic or exocyclic oxygen atoms of IIIb followed by rate-determining cleavage to a stabilized oxonium ion<sup>1</sup> (A-1 mechanism, Scheme I), or

Scheme I. A-1 Hydrolysis Mechanism



(1) (a) E. H. Cordes, *Progr. Phys. Org. Chem.*, **4**, 1 (1967); (b) E. Anderson and T. H. Fife, *J. Amer. Chem. Soc.*, **93**, 1701 (1971); (c) H. G. Bull, K. Koeler, T. C. Pletcher, J. J. Ortiz, and E. H. Cordes, *ibid.*, **93**, 3002 (1971), and references contained therein.

*ibid.*, 93, 3002 (1971), and references contained therein.
(2) (a) A. J. Kresge, H. L. Chen, Y. Chiang, E. Murrill, M. A. Payne, and D. S. Sagatys, *ibid.*, 93, 413 (1971); (b) A. J. Kresge and Y. Chiang, J. Chem. Soc. B, 53, 58 (1967); (c) M. M. Kreevoy and R. Eliason, J. Phys. Chem., 72, 1313 (1968); (d) V. Gold and D. C. A. Waterman, J. Chem. Soc. B, 839 849 (1969); (e) T. H. Fife, J. Amer. Chem. Soc., 87, 1084 (1965); (f) T. Okuyama, T. Fueno, H. Nakatsujii, and J. Furakawa, *ibid.*, 89, 5826 (1967); (g) G. Lienhard and T. C. Wang, *ibid.*, 91, 1146 (1969); (h) P. Salomaa, A. Kankaanperä, and M. Lajunen, Acta Chem. Scand., 20, 1790 (1966).
(3) The Hantzsch-Widman method for naming IIIb is 2-methoxy-

 <sup>(3)</sup> The Hantzsch-Widman method for naming IIIb is 2-methoxy-23,4,5,6,7-hexahydrooxonine, IUPAC 1957 Rules for Nomenclature of Organic Chemistry, J. Amer. Chem. Soc., 82, 5445 (1960), Section B-1.

 $<sup>(\</sup>bar{4})$  The kinetics were followed spectrophotometrically with a Gilford Model 2400 spectrophotometer by monitoring the disappearance of starting material at 210–225 nm.